

# ENERGY EFFICIENCY

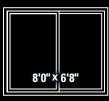


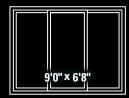
EASE OF OPERATION + OWNERSHIP

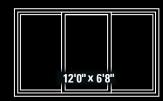
### **STANDARD SIZES**







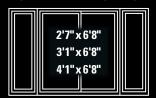




### **CUSTOM SIZES**

two panel widths - 55" to 96" three panel widths - 95" to 148" max height - 84"

## Side Lites STANDARD SIZES



### CUSTOM SIZES width 1'6" to 4'1" max height - 84"



### **FEATURES**

Foot operated dead bolt provides an extra lock point for secure partial opening.

Fusion-welding at door panel corners transforms four vinyl extrusions into a strong, one-piece door.

Vinyl-Wrapped Threshold/Sill is more thermally efficient.

Safety Glass.

Mortised hook lock with double or triple hook option.



Smooth gliding, solid-steel, zincplated tandem rollers. Iridium coating on exposed parts enhances corrosion resistance.

### INTERNAL MINI BLINDS\*

dust free, kid and pet safe











\*options



# Vinyl-Wrapped Threshold/Sill More thermally efficient. Standard 2 Point\* **MORTISED Threshold HOOK LOCKS**

### **EXTERIOR PAINT\***

### **20 YEAR WARRANTY**

### AGAINST FADING, PEELING OR BLISTERING

Unique, high-performance exterior coating specially formulated for PVC Crack & impact resistant • Touch-up paint included • Lead time 4-6 weeks • AAMA testing ensures that coating resists strong solvents, heat gain and thermal shock.

# Muntin color may be affected by glass coatings, such as Low-E.

### **PERFECT PATIO DOOR**

Our R&D department is vigilant in testing and updating designs and components. The vinyl formulation retains its smooth surface and color. Vinyl does not transfer cold from outside to inside.

Your pristine Polaris patio door will be energy efficient and maintenance free for a lifetime.


### TRIPLE PANE PATIO DOOR

The following sizes are available in triple pane: 5', 6', and 9'. No custom sizes offered.

### **FEATURES + BENEFITS**

Vertical door panel extrusions are reinforced with aluminum. Door panels meet with Over and Under Interlock and feature double weather-stripping.

STAINLESS INTERCEPT SPACER\*

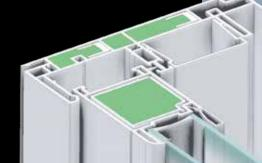


# ted Lifetime Warranty



### **FOAM FILLED\***

Foam filled vertical main frame adds strength and insulating performance.



Green



### **PATIO COLORS\***

Vinyl



### Interior Woodgrain Laminate



**SCREENS OPTIONS** 

### **DECORATIVE GLASS\***

Designs



Prairie

Style



Double Prairie Style



or brasses

Exterior Laminate\* N/A Dark Oak Interior Laminate



Choco **Brown** 

**Bronze** 

Coal Black

20 Year Warranty against fading, peeling or blistering

### Internal Muntin Styles

Smooth Contour



Antique Brass



Satin Nickel



Slimline Brass





View



Floral View



Elongated Floral View



Arch View

### HANDLE SETS Exterior Key Lock



Satin Nickel\*



Polished **Antique** Brass\* Brass\*



Black\*



Aged Bronze\*



White or Tan Coppertone for Woodgrains

### **SCREEN HANDLE**



1580 **Heaviest Extrusion** with Mortised Lock Standard



### **BetterVUE®** Screen Mesh

- Better Insect Screen
- 10% Better Insect Protection
- 20% Better Airflow
- 20% Clearer View

Proven and Reliable • Strong, extruded aluminum frame in white, tan or brown • Glides on 1 1/4" steel rollers Half screen Standard • Also available in Pet Screen\* Aluminum Screen Mesh\*

### Standard Screen Mesh

- Sight more obstructed
- · Less Airflow than BetterVue Screens













**Bronze or Gray tint** Glass Breakage Warranty